

SHELTER

OVERALL REGIONAL FIGURES





POPULATION PROJECTION (PP)





5.60 M

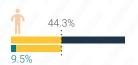
39.7%

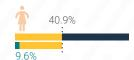


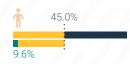
PEOPLE TARGETED

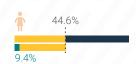
473.2 K

8.5%












TOTAL REQUIREMENTS

\$122.74 M

ORGANIZATION TYPE Civil Society / National NGO

Refugee and Migrant-led International NGO







RMRP PARTNERS

For the **population in-destination**, the updated 2024 shelter PiN significantly decreased (by 18 per cent or 718,000 people) compared to the original 2024 response, due to changes in the indicators used to calculate needs and population estimates showing fewer Venezuelans in need of shelter support. The corresponding target for the population in destination decreased by 4 per cent, but still leaves a significant gap between those in-destination targeted to receive shelter assistance (387,000) and those in need (3.25 million) in 2024. For the **population in-transit**, the updated 2024 national-level shelter PiNs are in many cases more than double those of the original 2024 response plan, a reflection of both the increase in the number of refugees and migrants on the move, and also their urgent unmet shelter needs as identified in the RMNA 2023.

In the updated 2024 plan, while response priorities remain the same - providing individual shelter through rental support, and supporting emergency response through temporary collective shelters - nevertheless the response modalities have somewhat shifted. For example, shelter partners are encouraging partners distributing MPC to include rental costs in the calculations of the monetary value of MPC, to ensure that shelter needs are adequately covered and adjusted for inflation. There will also be an increase in capacity-building (in countries such as Ecuador, which has the biggest shelter budget increase for 2024) and an increase in activities implemented through an area-based approach, to improve local integration in settlements together with host communities, which also means that some activities will be implemented by Integration Sector and Protection Sector partners.

7

3

The 4 per cent increase in the overall shelter budget for 2024 (compared to the original 2024 plan, although the financial requirements are less than in 2023) are due mainly to increases at the regional level and in Ecuador, where new and modified activities, respectively, have increased financial requirements for direct assistance activities (including collective shelter and individual shelter) as well as infrastructure and capacitybuilding. Finally, the Shelter Sector was one of three sectors that saw a reduction in its partners, slightly down to 57 compared to 61 in 2023. It is understood that this is due to limited funding achieved by sector partners in previous years, and subsequent reprioritization by affected organizations.

SHELTER SECTOR: KEY FIGURES BY COUNTRY



Population Projection



People in Need (PiN)



PiN Percentage



People Targeted



Target Percentage of PiN



Total Requirements 8

RMRP Partners

COUNTRY	7.:	***	**************************************	***	↓ •••• ×↑↑	5	8
BRAZIL	776.0 K	201.0 K	25.9%	63.8 K	31.7%	11.81 M	10
CHILE	996.5 K	131.9 K	13.2%	20.5 K	15.5%	16.50 M	4
COLOMBIA	7.63 M	4.14 M	54.3%	161.6 K	3.9%	27.52 M	17
ECUADOR	994.8 K	427.5 K	43.0%	179.9 K	42.1%	22.59 M	14
PERU	3.46 M	1.18 M	34.1%	165.5 K	14.0%	18.28 M	21
CARIBBEAN		/ • // ,					
ARUBA	21.0 K	9.9 K	47.3%	_	_	_	-
CURAÇAO	19.6 K	9.0 K	46.2%	750	8.3%	10.0 K	1
DOMINICAN REPUBLIC	139.8 K	43.3 K	31.0%	7.7 K	17.8%	2.59 M	3
GUYANA	30.0 K	13.2 K	44.0%	280	2.1%	1.04 M	2
TRINIDAD AND TOBAGO	44.8 K	14.1 K	31.6%	220	1.6%	771.0 K	2
CENTRAL AMERICA & MEXICO							
COSTA RICA	506.4 K	262.7 K	51.9%	3.5 K	1.3%	1.29 M	3
MEXICO	598.9 K	163.9 K	27.4%	32.7 K	20.0%	4.35 M	3
PANAMA	513.6 K	344.8 K	67.1%	1.2 K	0.3%	1.46 M	4
SOUTHERN CONE							
ARGENTINA	456.5 K	57.3 K	12.5%	10.8 K	18.9%	2.52 M	4
BOLIVIA	142.3 K	83.0 K	58.3%	23.8 K	28.7%	3.16 M	5
PARAGUAY	13.3 K	2.5 K	19.1%	809	31.8%	834.4 K	2
URUGUAY	99.8 K	23.3 K	23.4%	5.5 K	23.5%	957.3 K	4

Please note that these country figures cannot be summed to create regional totals, as they include populations in-transit in each country.