

AMERICAS PROTECTION MONITORING DASHBOARD

This dashboard includes data as of August 2019 from Protection Monitoring activities of the situations of Venezuela and NCA. Use the dropdown filters on the right to select data according to your context.

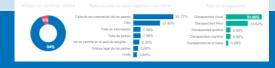
Most questions are addressed to an adult member of the family, while some are asked to all members of the family group at the individual level. Some sections are only asked for people with a specific profile. Use the number of interviews at the beginning of each tab as a reference of the universe of respondents to specific sections.

This assessment portrays the profile of those interviewed and it is not aimed at being a representative sample of the population.

How to read the graphs?

- Red colour draws attention to the prevalence of a specific category among the population surveyed (e.g., percentage of children without access to education).
- Blue bar graphs represent single-option questions. Its percentage is calculated based on the total number of respondents and adds up to 100%.
- . Green bar graphs, in turn, represent questions in which respondents can select more than one answers. The percentage shown does not add up to 100%, as it is calculated based on the number of respondents who chose that answer.

The decimal places of most percentages were rounded up to facilitate the reading. Please use the cursor to interact with and fully read the graphs.





1. D

FILTER ALL PAGES BY:

| | Country of monitoring | | Place of mor | nitoring | \sim |
|-------------------------------|----------------------------|---------|---------------------------|-----------------------|--------|
| | Uruguay | \sim | Montevideo | | \sim |
| | Country of origin Todas | ~ | Date of mon 03/09/2019 | itoring 06/09/2019 | ~ |
| Demographics & Specific needs | 6. Legal status & Docume | ntation | 11. | Priority Needs | - |
| 2. Referrals | 7. Incidents | | 12. Wellbeing | & Coping Mech | anisms |
| 3. Entry | 8. Housing | | 13. | Plan to Settle | |
| Situation along the route (1) | 9. Health | | | | |
| Situation along the route (2) | 10. Employment | | | | |



Click here to access the SharePoint page of the Americas Protection Monitoring for more information

Americas Protection Monitoring

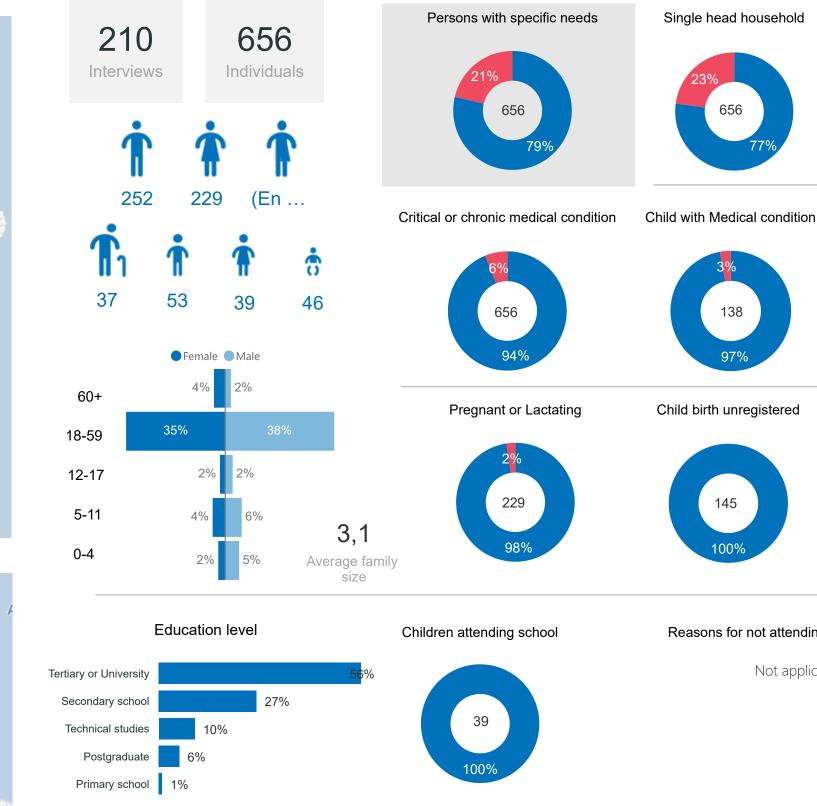
Internal Dashboard

DEMOGRAPHICS & SPECIFIC NEEDS

Age \sim Todas \sim

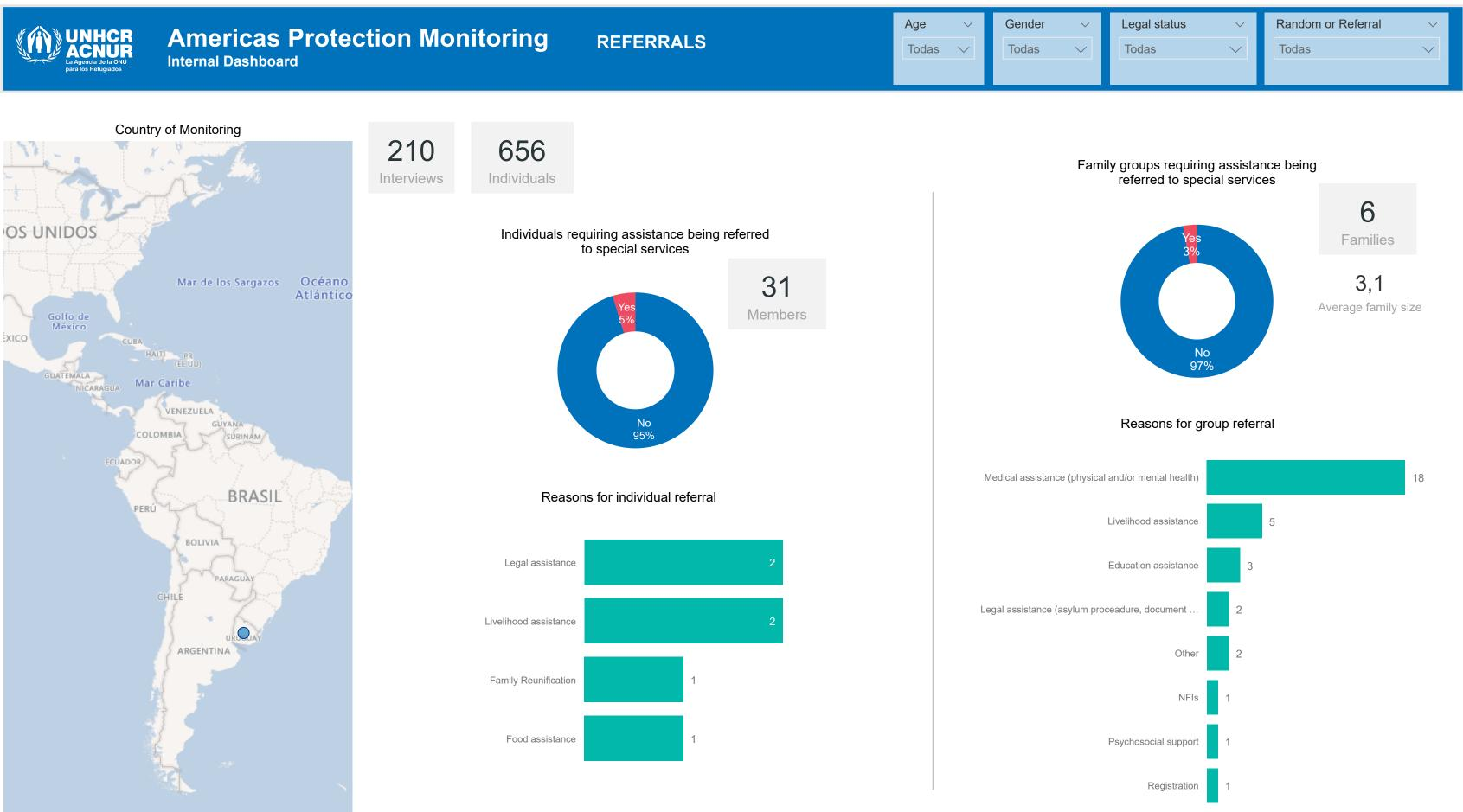






The percentages of the donut charts are expressed in relation to the age/gender group for which the condition applies (total in center), and not in relation to the total number of interviews.

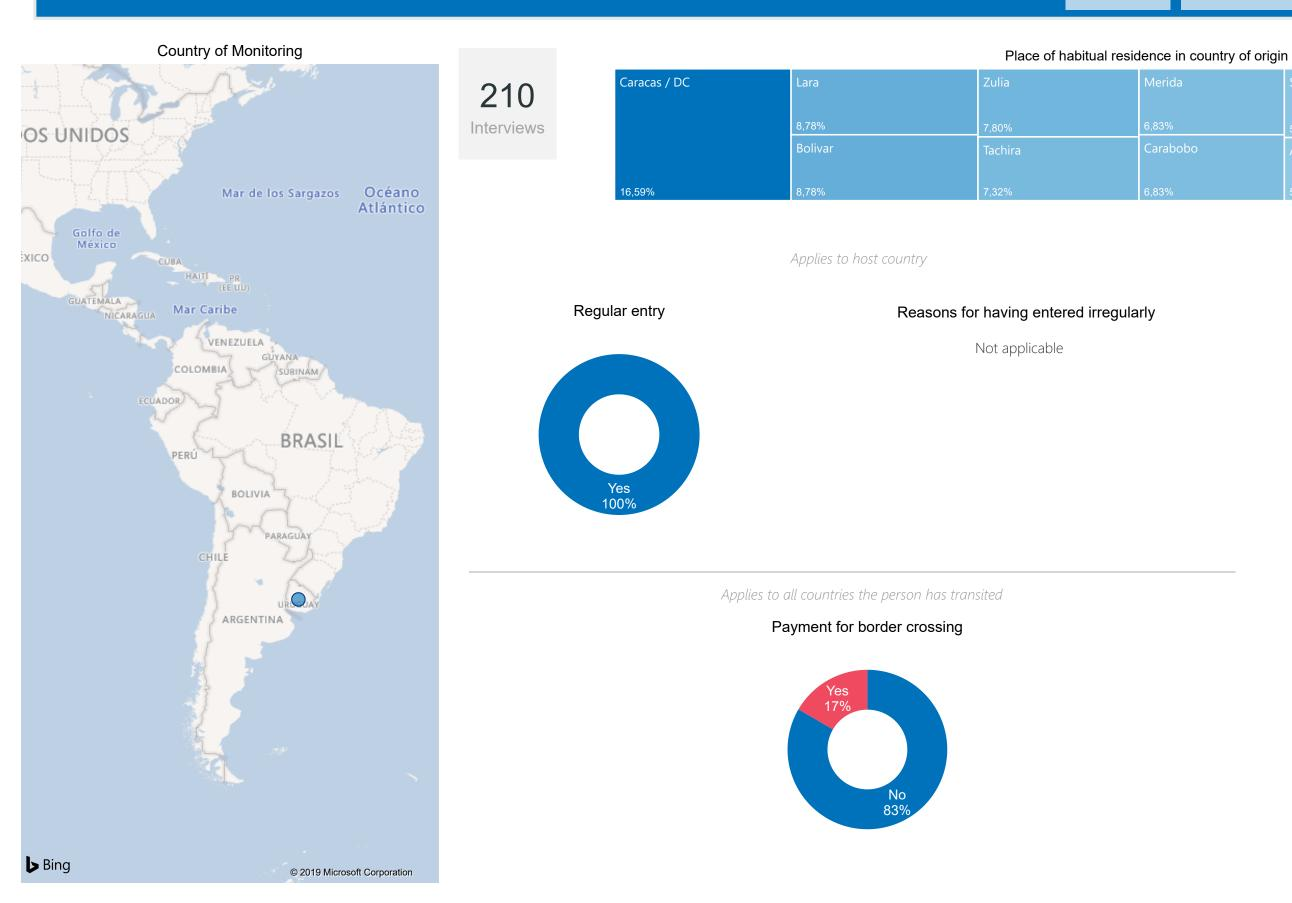




Americas Protection Monitoring Internal Dashboard

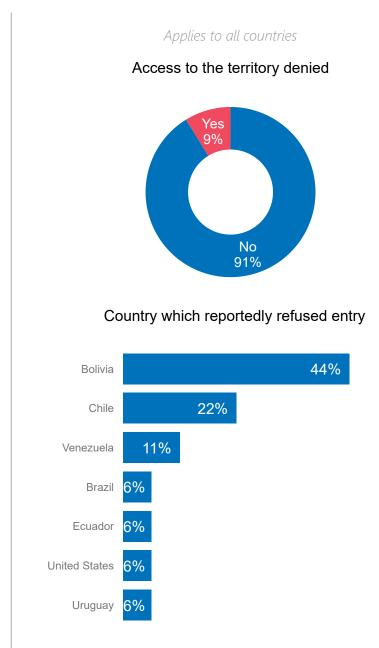
REGULAR / IRREGULAR ENTRY

Age Todas 🗸



| Gender 🗸 🗸 | Legal status \sim | Random or Referral | \sim |
|------------|---------------------|--------------------|--------|
| Todas 🗸 🗸 | Todas 🗸 🗸 | Todas | \sim |
| | | | |

| | Sucre | Anzoategui | Nueva Espar | Falcon | |
|---|--------|------------|-------------|--------|--|
| | | | 2,93% | | |
| | 5,85% | 5,37% | Miranda | 2,44% | |
| 0 | Aragua | Monagas | 2,93% | | |
| | | | Portuguese | | |
| | 5,37% | 3,90% | | | |



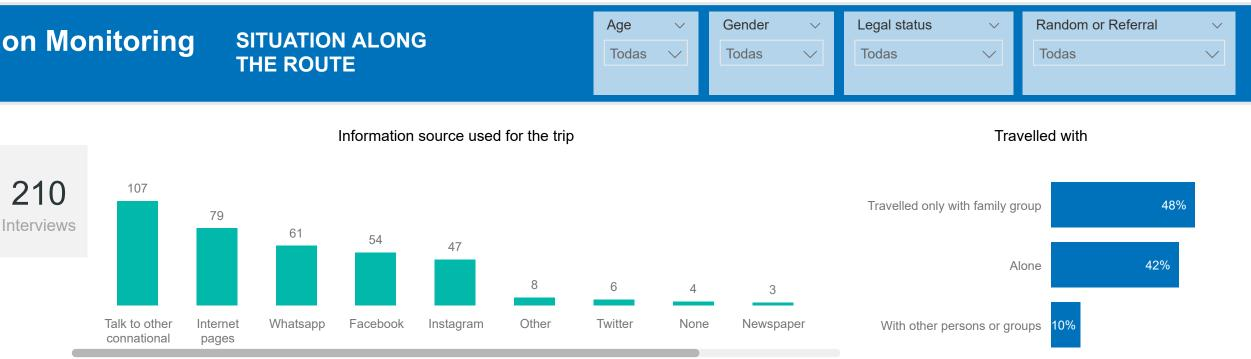
5

Americas Protection Monitoring Internal Dashboard

Age \sim Todas \sim



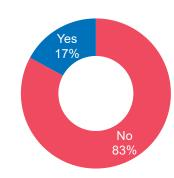
GUATEMAO Mar Caribe VENEZUELA в(ршу) PARAGUAY CHIL **b** Bing © 2019 Microsoft Corporation



Number of countries transited

17%

In the last year prior to departure, did you have to change your residence within your country of origin?



Reasons for changes in the size

18

12

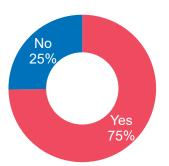
Member(s) stayed in country of origin

- Member(s) stayed in other country during transit
 - Member(s) moved further 9

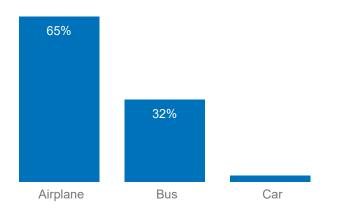
Other

- Newborn 4
- Member(s) died 2
- Child marriage (under 18) after displacement 0
 - Member(s) is missing 0
 - Member(s) returned to country of origin 0
 - Member(s) was abducted 0

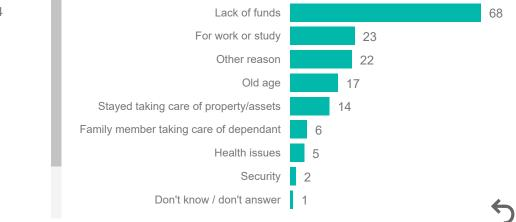
Family size changed due to displacement



Means of travel (top 3)



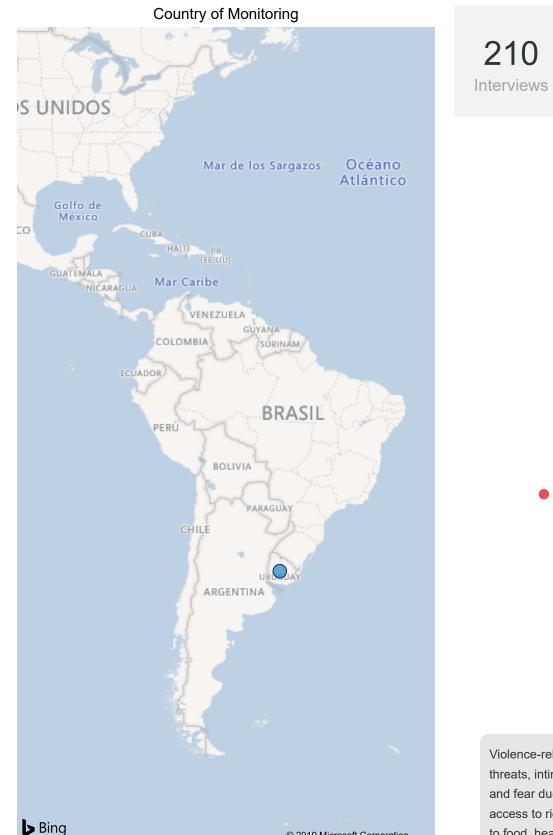
Reasons why members stayed in country of origin



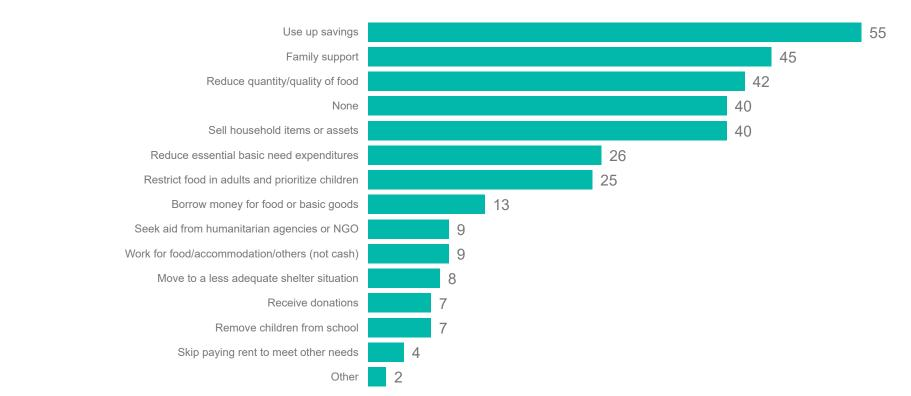
114

SITUATION ALONG THE ROUTE

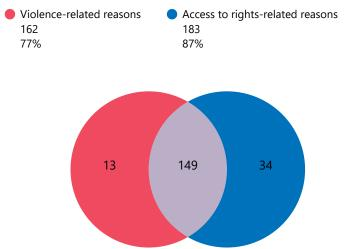
Age \sim Todas 🗸



Coping mechanisms during transit

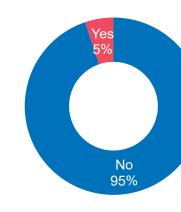


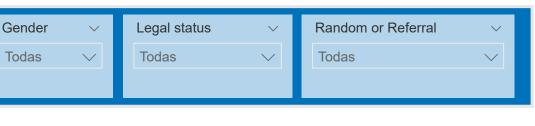
Reported risks upon return



Violence-related reasons include extortian, injuries, sexual violence, kidnapping, threats, intimidation, fear of forced recruitment of children, fear of persecution and fear due to general violence or insecurity situation. The reasons related to access to rights comprise lack of employment / low income and lack of access to food, health or education.

Serious negative coping mechanisms





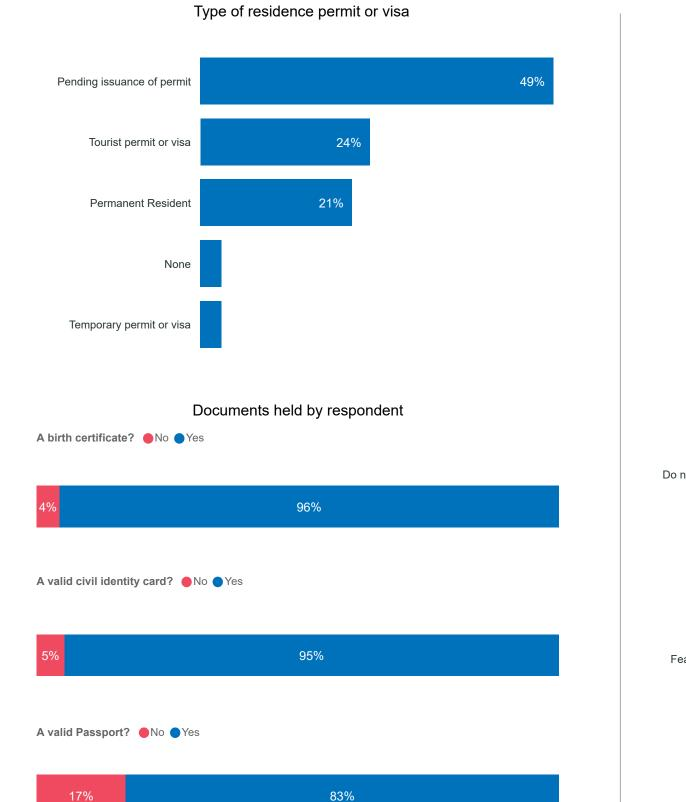
Type of serious negative coping mechanisms

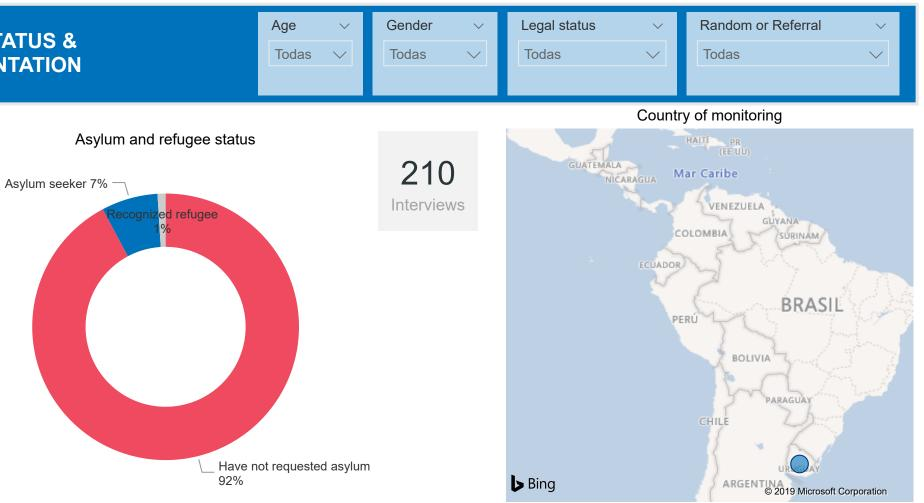


5

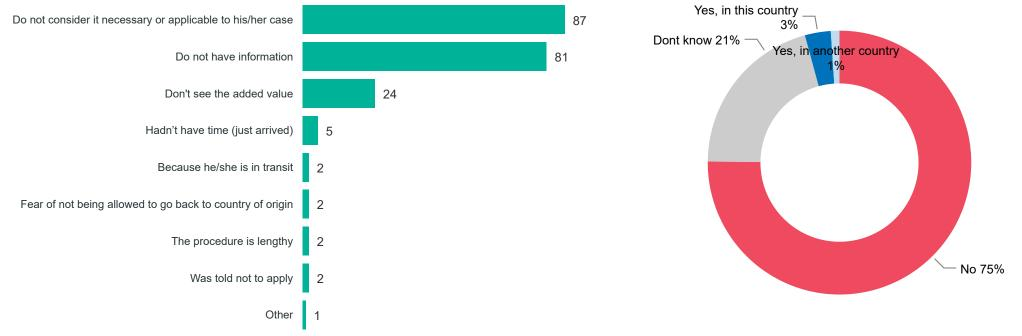


LEGAL STATUS & DOCUMENTATION





Reason for not applying for asylum



Intention to apply for asylum

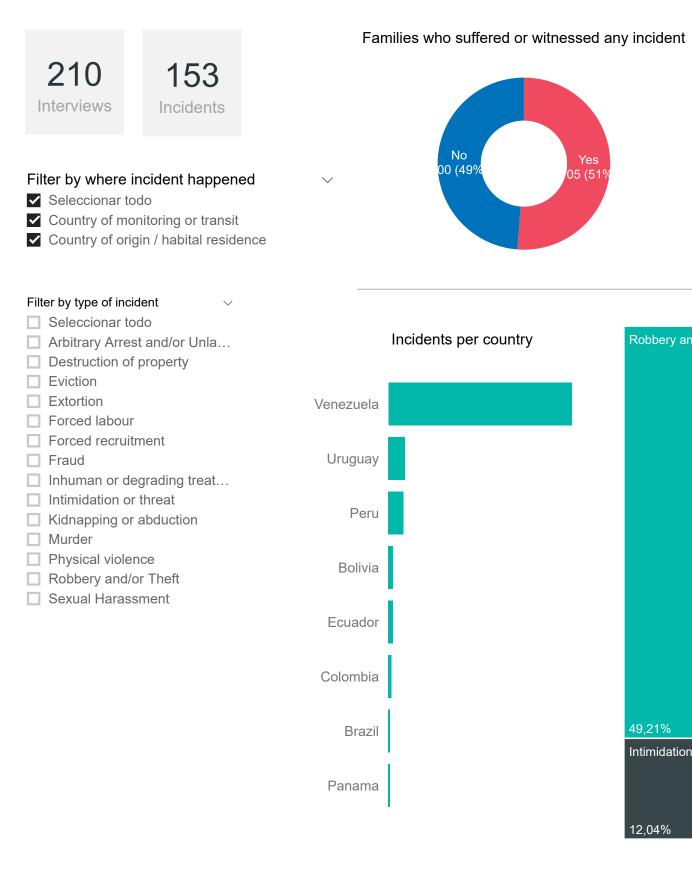


Internal Dashboard



Country where incidents witnessed or experience by self or family member





Someone in the family ... 51 (33%)

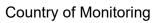
^{___} Suffered 102 (67%)

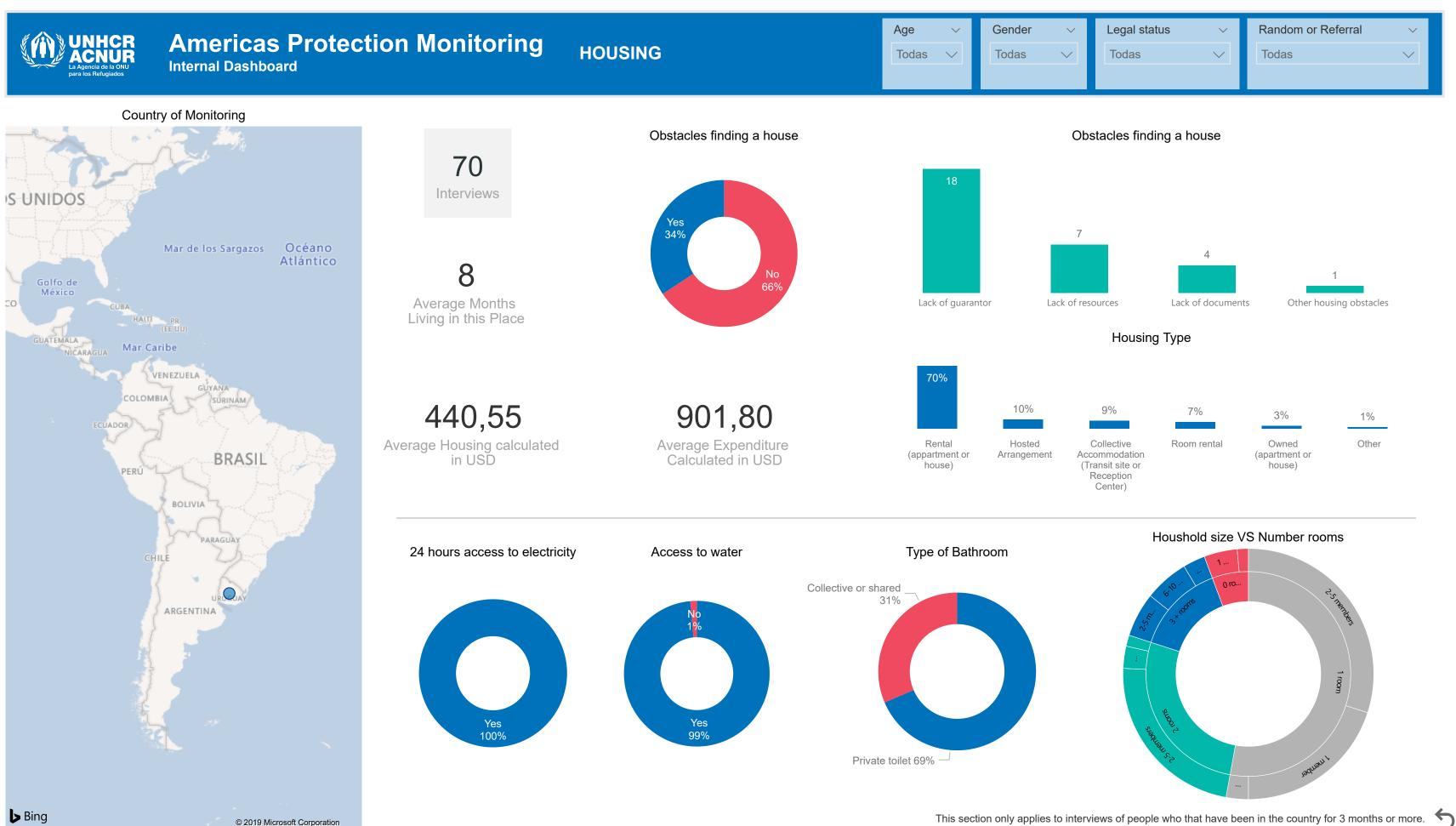
Incidents witnessed or experienced by self or family member

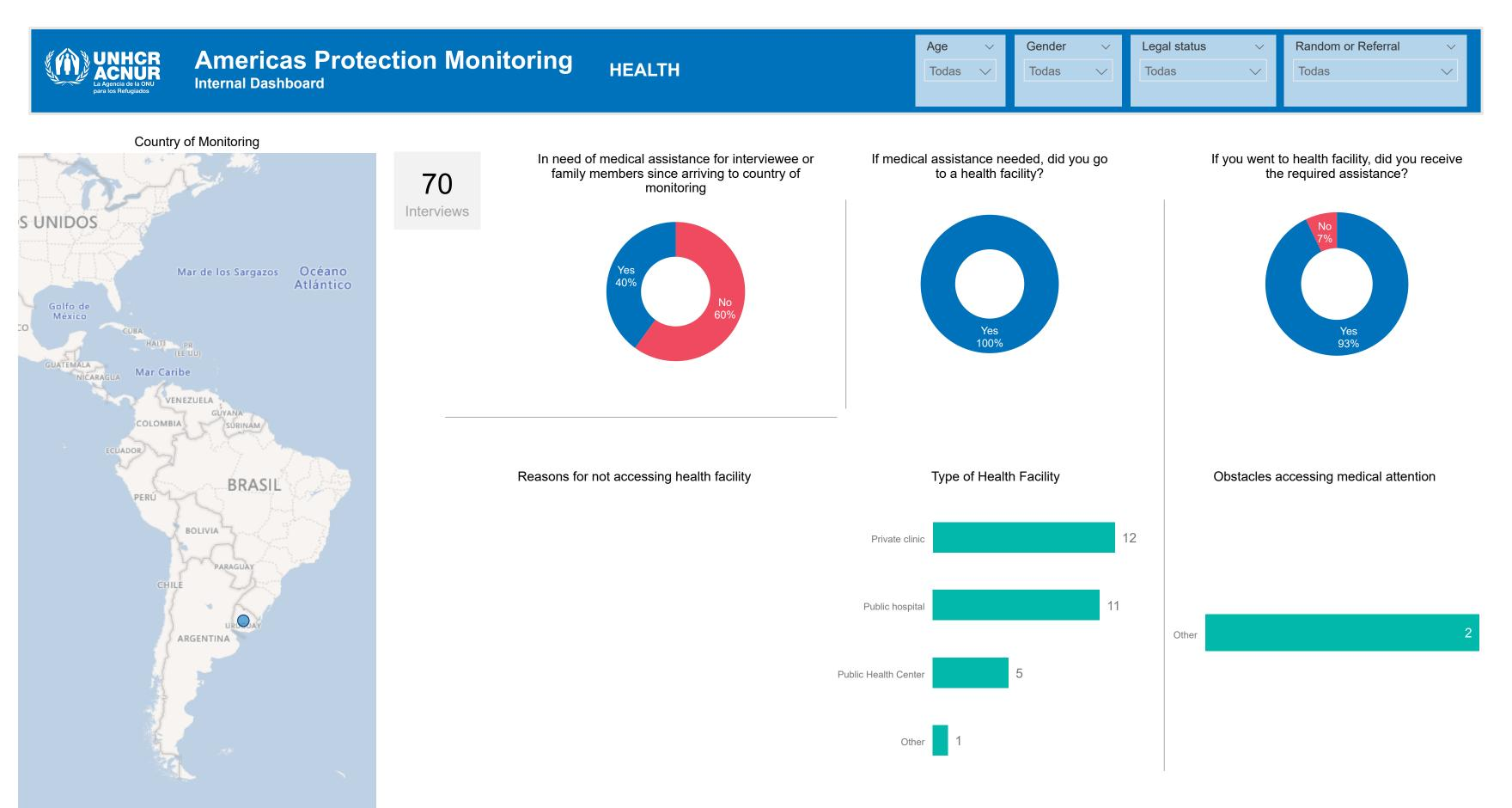
Incident by type

| 7,85% 7,33% Kidnapping or a Inhuman or deg 6.28% 6.28% Fraud Arbitr Se n or threat 1,57% 1, 4,19% Mur Forced labour 2,09% Forc Konteree | nd/or Theft | Physical violence | Extortion | |
|--|-------------|-------------------|-----------|---|
| N or threat Kidnapping or a Inhuman or deg Kidnapping or a Inhuman or deg 6,28% Fraud 4,28% 6,28% 1,57% 1, Forced labour Forced labour Force | | | | |
| N or threat Kidnapping or a Inhuman or deg Kidnapping or a Inhuman or deg 6,28% Fraud 4,28% 6,28% 1,57% 1, Forced labour Forced labour Force | | | | |
| 6,28% 6,28% Fraud Arbitr Se 4,19% 1,57% 1 Forced labour Forced labour Force | | 7,85% | 7,33% | |
| Fraud Arbitr Se a or threat 4,19% Mur Forced labour Force | | | | |
| a or threat 4,19% Forced labour | | | | |
| 4,19% 1, Forced labour | | Fraud | Arbitr Se | |
| 4,19% Mur… Forced labour | n or threat | | 1.57% 1 | |
| Forced labour | | 4,19% | | |
| 2,09% | | Forced labour | | |
| | | 2,09% | Forc | 5 |



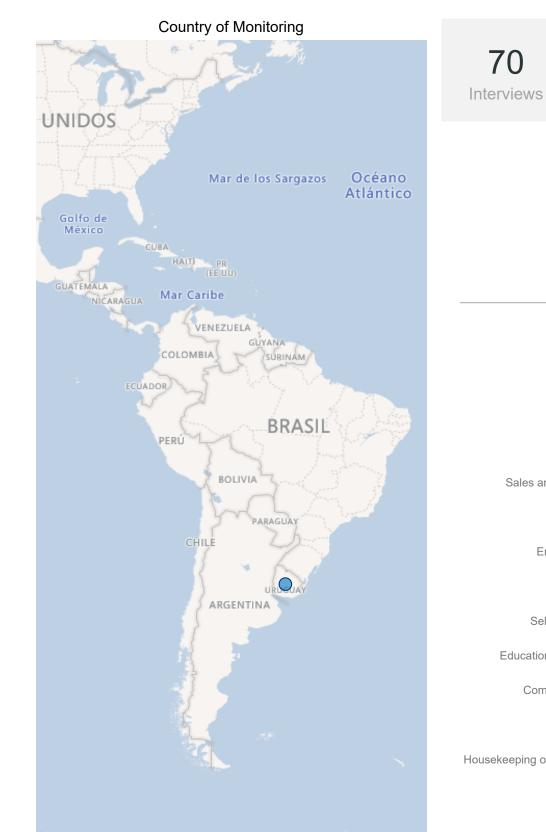


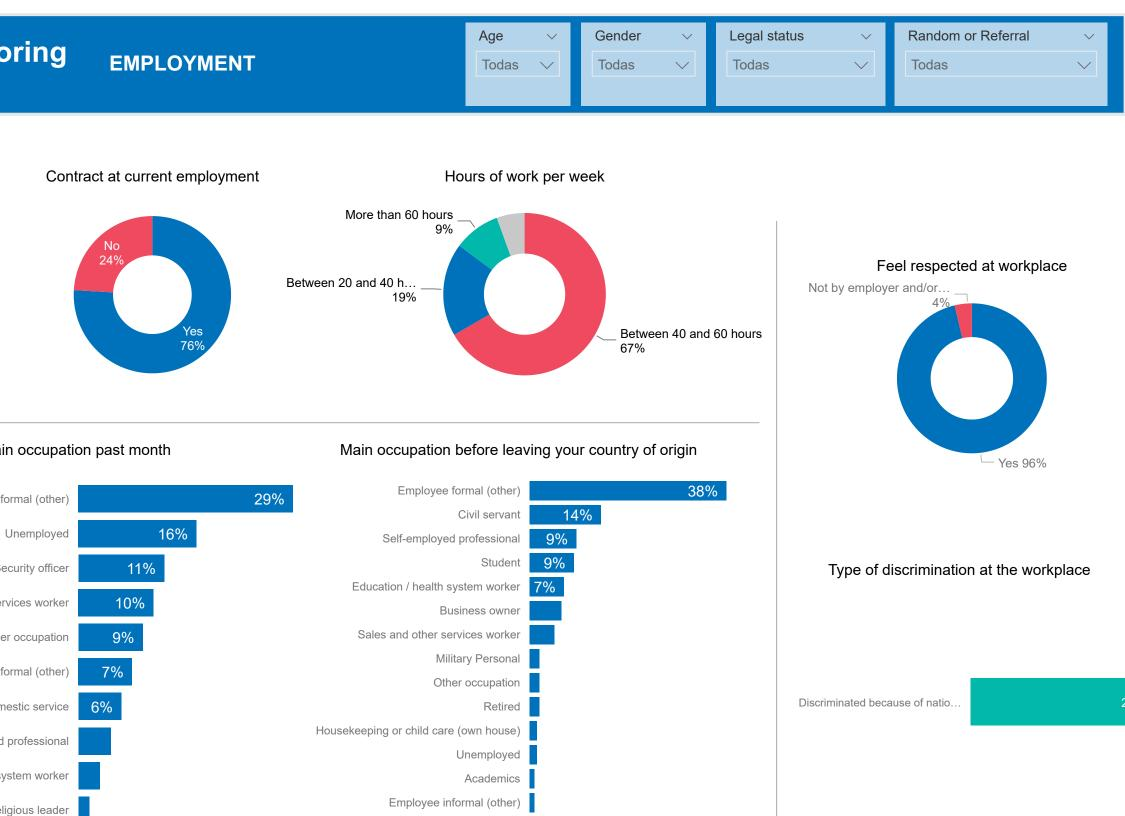




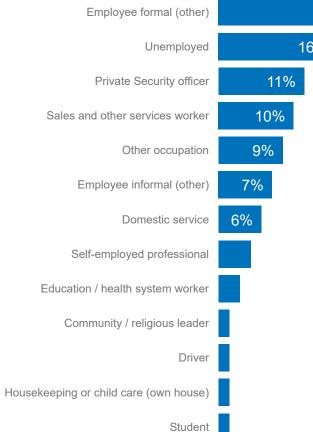
Internal Dashboard

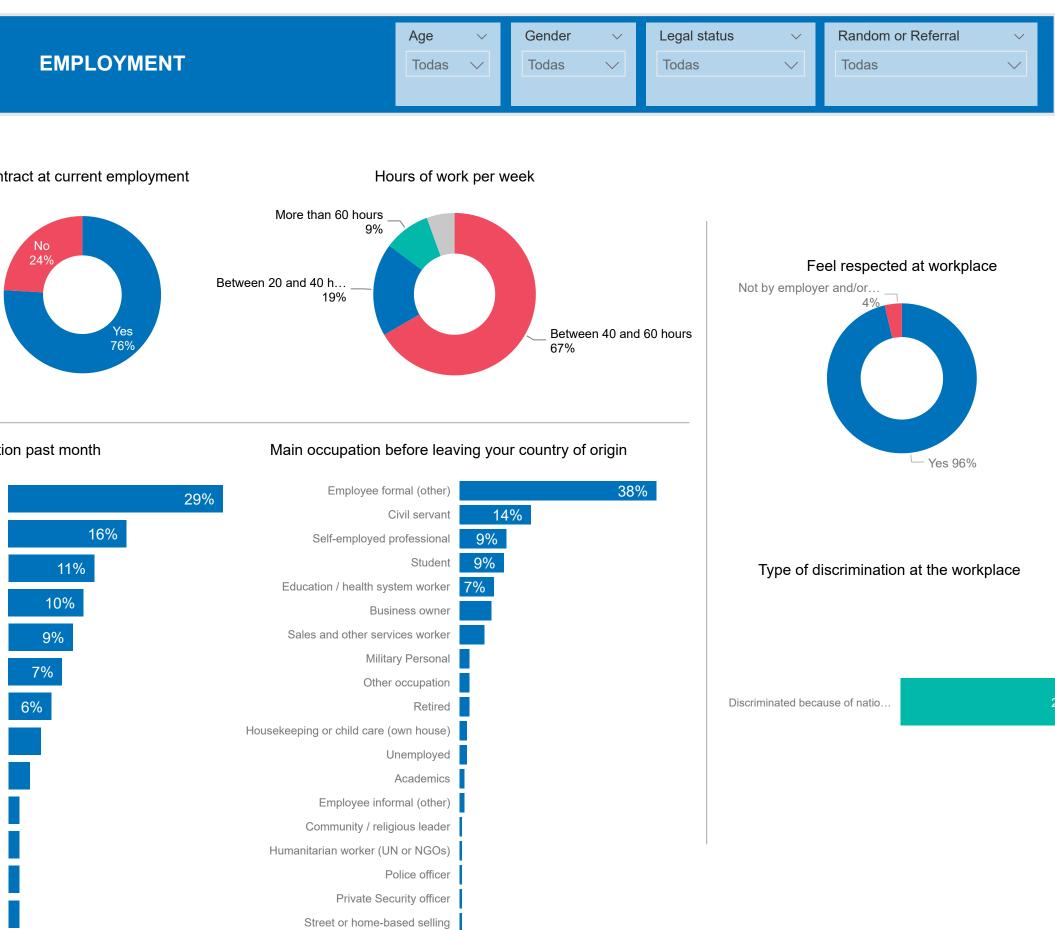
Age \sim Todas \sim





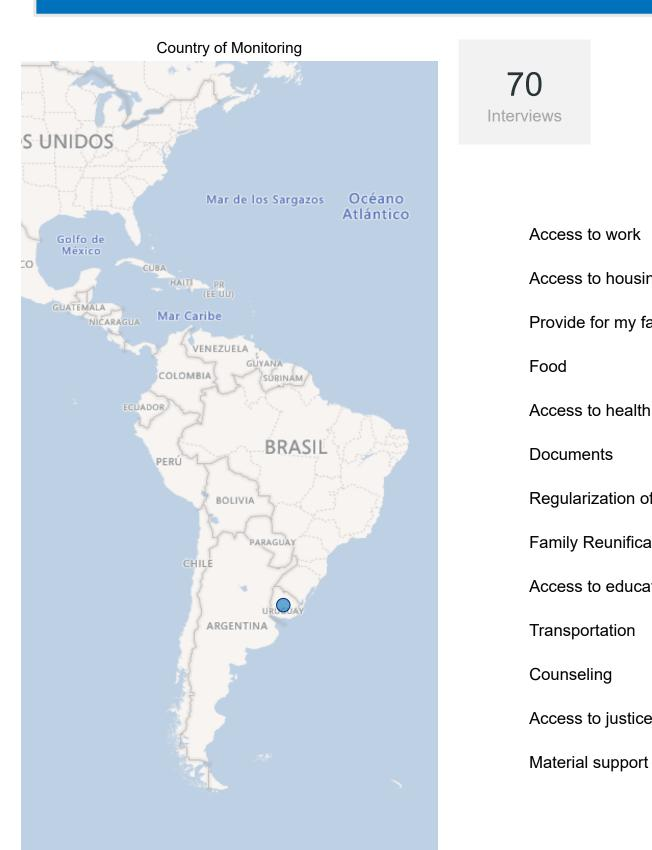
Main occupation past month





Internal Dashboard

PRIORITY NEEDS



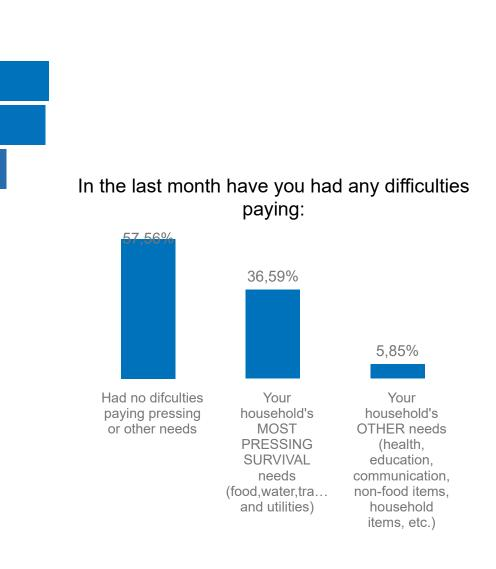
19,43% Access to housing 19,17% Provide for my family back home 16,32% 8,81% Access to health 7,25% 7,25% Regularization of stay 6,99% Family Reunification 5,96% Access to education 5,18% 1,55% 1,30% Access to justice 0,52% 0,26%

Weighted average of three main priority needs

b Bing

© 2019 Microsoft Corporation

| Gender | \sim | Legal status | \sim | Random or Referral | \sim |
|--------|--------|--------------|--------|--------------------|--------|
| Todas | \sim | Todas | \sim | Todas | \sim |
| | | | | | |

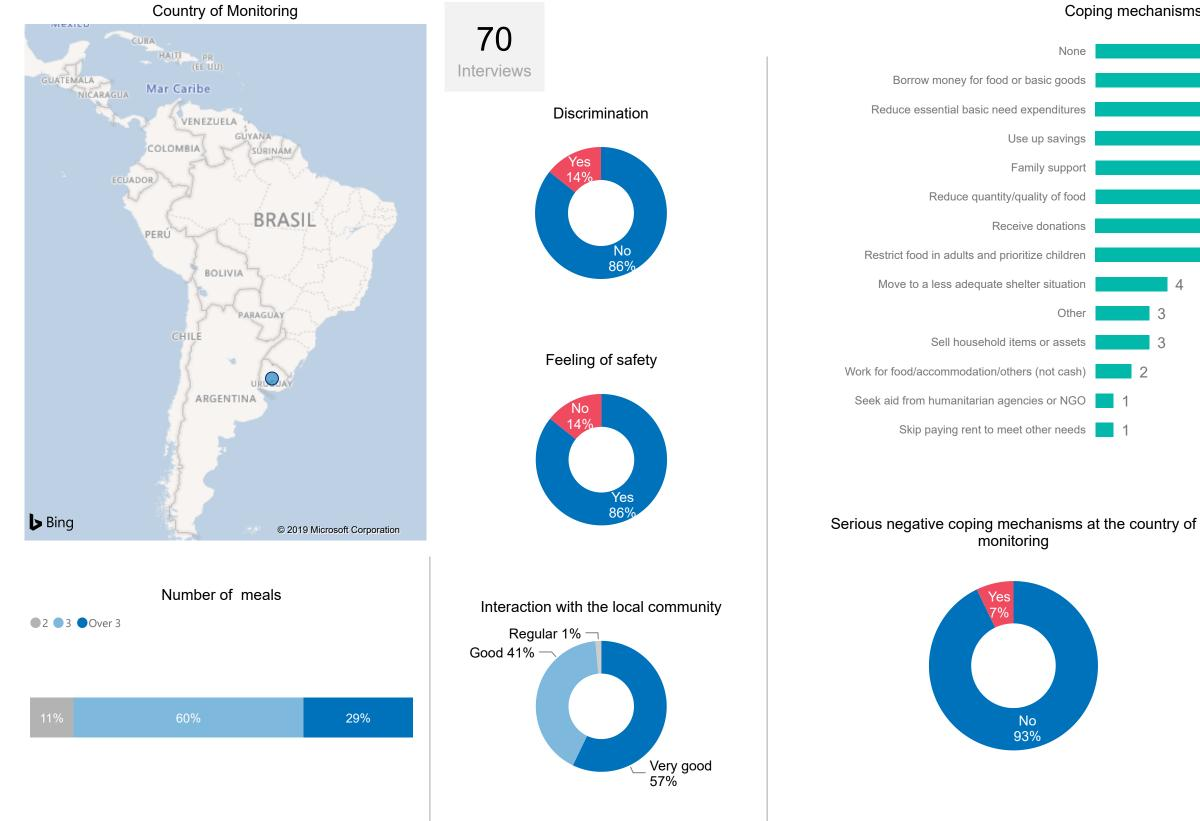


Americas Protection Monitoring

Internal Dashboard

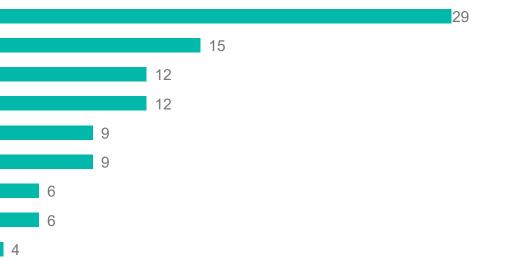
WELLBEING & COPING MECHANISMS

Age Todas 🗸



| Gender 🗸 🗸 | Legal status | \sim | Random or Referral | \sim |
|------------|--------------|--------|--------------------|--------|
| Todas 🗸 🗸 | Todas | \sim | Todas | \sim |
| | | | | |

Coping mechanisms at the country of monitoring



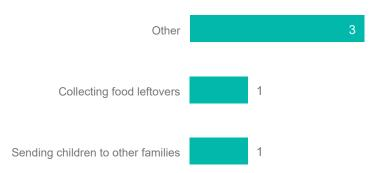


3

3

2

Type of serious negative coping mechanisms at the country of monitoring (breakdown)





Internal Dashboard

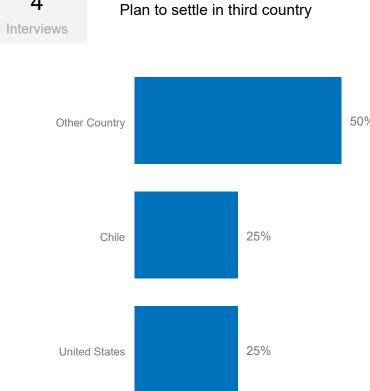


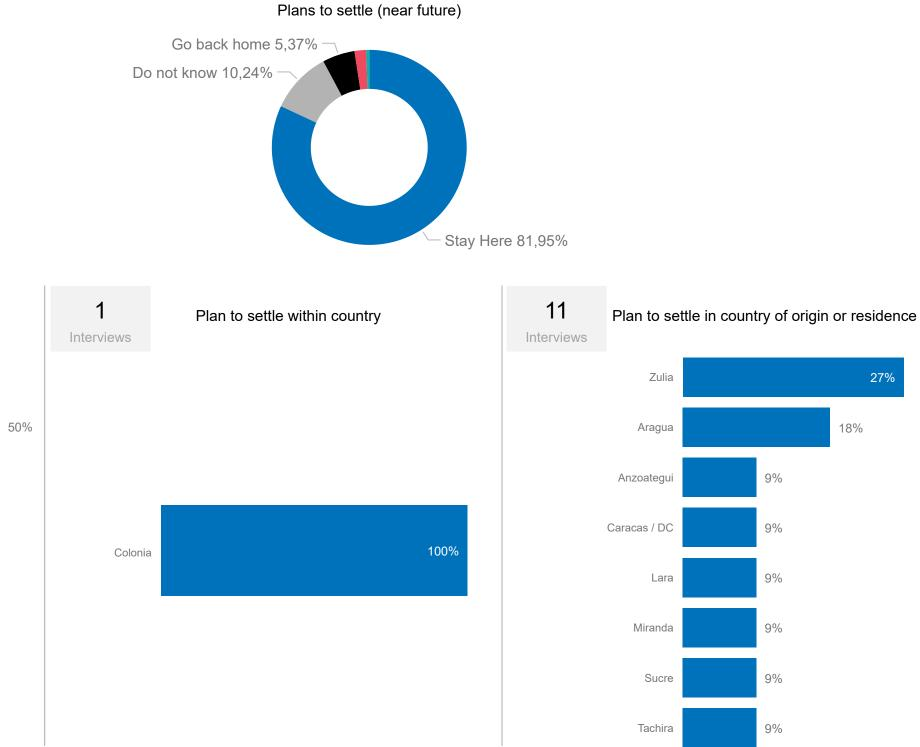












| Gender 🗸 🗸 | Legal status | \sim | Random or Referral | \sim |
|------------|--------------|--------|--------------------|--------|
| Todas 🗸 🗸 | Todas | \sim | Todas | \sim |
| | | | | |