

AMERICAS PROTECTION MONITORING DASHBOARD

This dashboard includes data as of August 2019 from Protection Monitoring activities of the situations of Venezuela and NCA. Use the dropdown filters on the right to select data according to your context.

Most questions are addressed to an adult member of the family, while some are asked to all members of the family group at the individual level. Some sections are only asked for people with a specific profile. Use the number of interviews at the beginning of each tab as a reference of the universe of respondents to specific sections.

This assessment portrays the profile of those interviewed and it is not aimed at being a representative sample of the population.

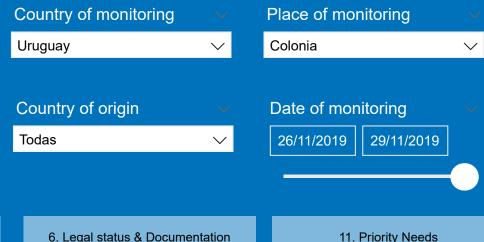
How to read the graphs?

- Red colour draws attention to the prevalence of a specific category among the population surveyed (e.g., percentage of children without access to education).
- Blue bar graphs represent single-option questions. Its percentage is calculated based on the total number of respondents and adds up to 100%.
- **Green bar graphs**, in turn, represent questions in which respondents can select more than one answers. The percentage shown does not add up to 100%, as it is calculated based on the number of respondents who chose that answer.

The decimal places of most percentages were rounded up to facilitate the reading. Please use the cursor to interact with and fully read the graphs.



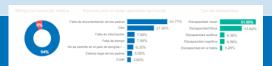
FILTER ALL PAGES BY:



12. Wellbeing & Coping Mechanisms

13. Plan to Settle










DEMOGRAPHICS & SPECIFIC NEEDS



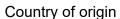


Legal status Todas

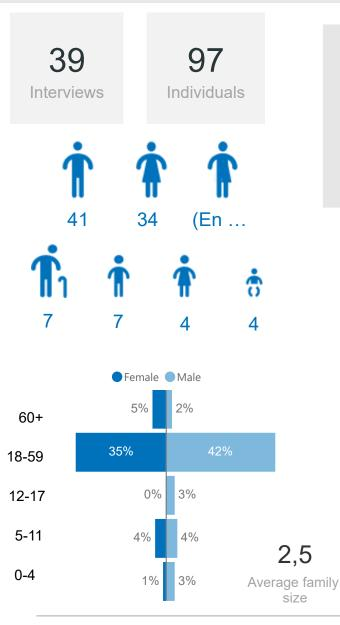
Random or Referral Todas

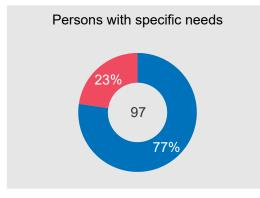
Country of monitoring

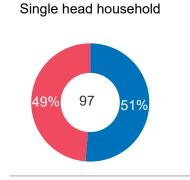


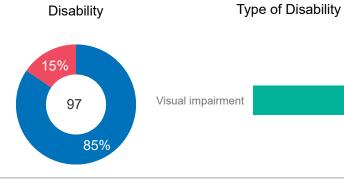


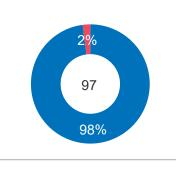




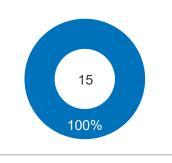




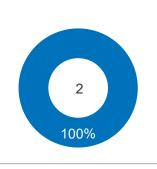




Critical or chronic medical condition

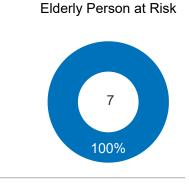


Child with Medical condition

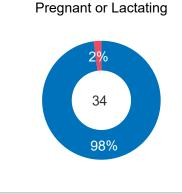


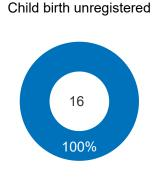
Reasons birth not registered (top 5)

Access to treatment

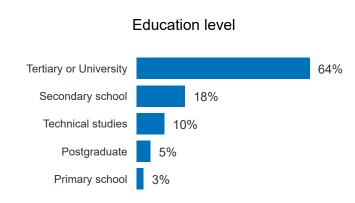


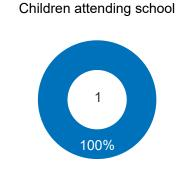
Unaccompanied or separated child







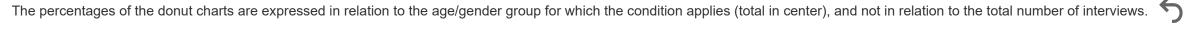




Reasons for not attending or not registered

Not applicable

Reason for separation of the child from their parents or caregivers




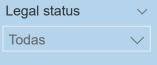


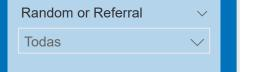


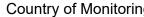
REFERRALS

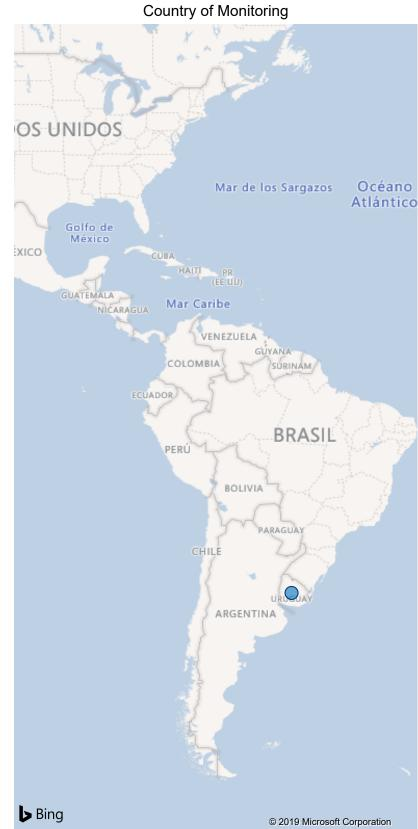








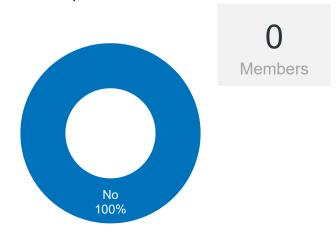




39 Interviews

97 Individuals

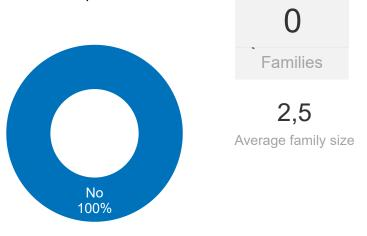
Individuals requiring assistance being referred to special services



Reasons for individual referral

Not applicable

Family groups requiring assistance being referred to special services




Reasons for group referral

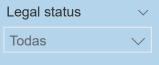


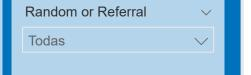


REGULAR / IRREGULAR ENTRY





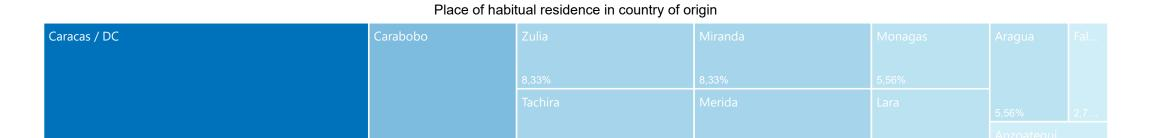




Country of Monitoring



39 Interviews

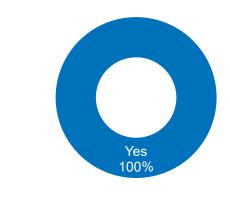


Applies to host country

Regular entry

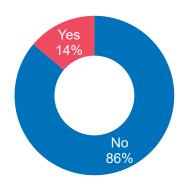
Reasons for having entered irregularly

Not applicable



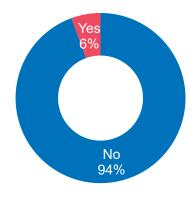
Applies to all countries the person has transited

Payment for border crossing



Applies to all countries

Access to the territory denied



Country which reportedly refused entry








SITUATION ALONG THE ROUTE



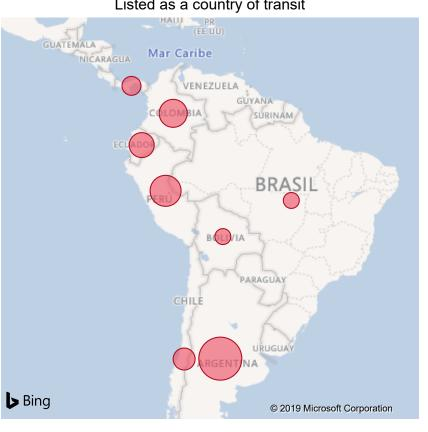


Random or Referral Todas

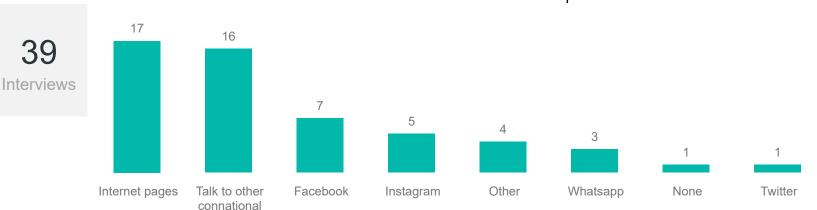
Country of Monitoring



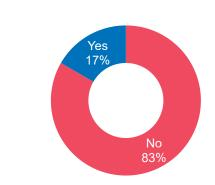
Listed as a country of transit



Information source used for the trip



In the last year prior to departure, did you have to change your residence within your country of origin?



Means of travel (top 3)

 \vee

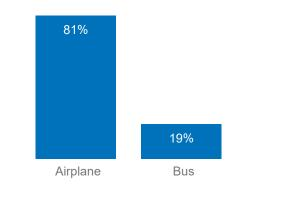
 \vee

Travelled only with family group

With other persons or groups 6

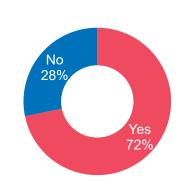
Travelled with

Alone



Family size changed due to displacement

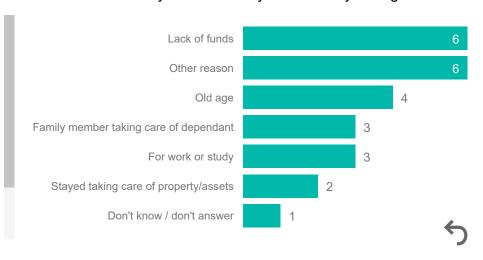
Number of countries transited



Reasons for changes in the size

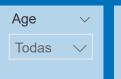



Reasons why members stayed in country of origin

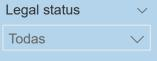


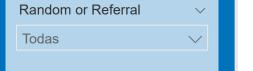


SITUATION ALONG THE ROUTE







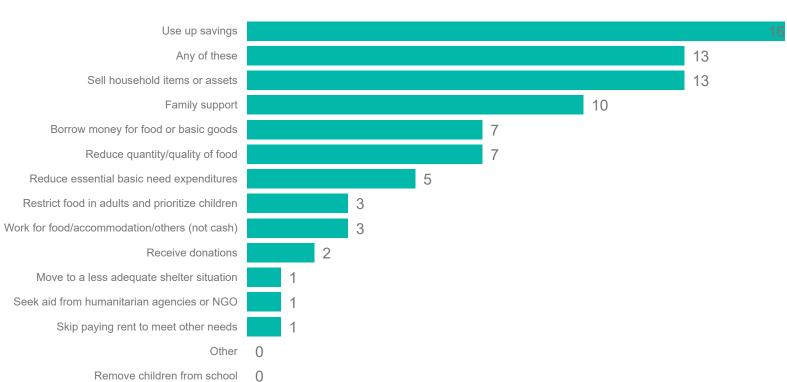


Country of Monitoring



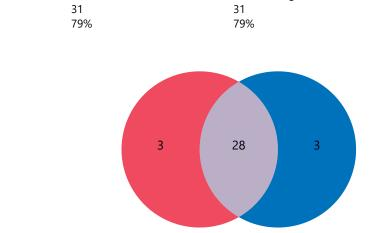
39 Interviews

Coping mechanisms during transit



Reported risks upon return

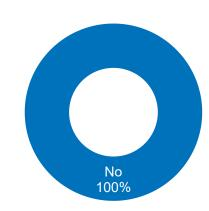
Access to rights-related reasons



Violence-related reasons

Violence-related reasons include extortian, injuries, sexual violence, kidnapping, threats, intimidation, fear of forced recruitment of children, fear of persecution and fear due to general violence or insecurity situation. The reasons related to access to rights comprise lack of employment / low income and lack of access to food, health or education.

Serious negative coping mechanisms

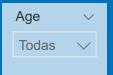



Type of serious negative coping mechanisms



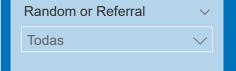


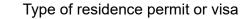
LEGAL STATUS & DOCUMENTATION

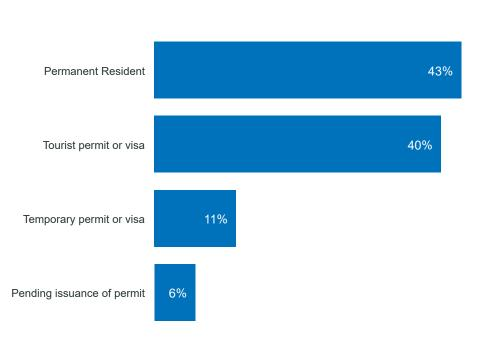




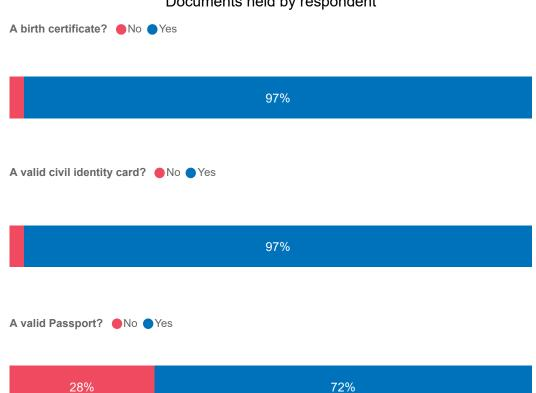




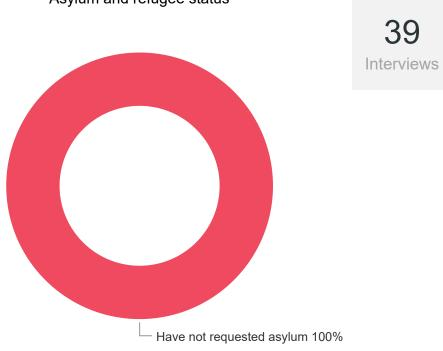




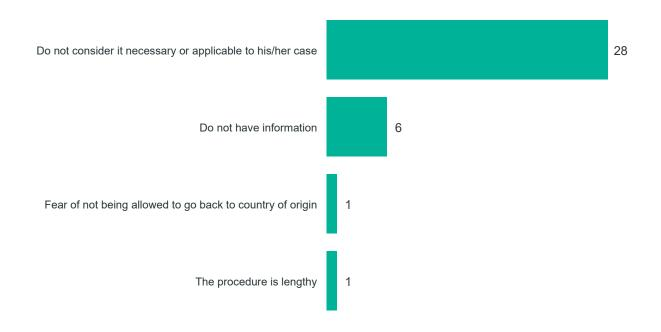
Documents held by respondent



Asylum and refugee status



Reason for not applying for asylum

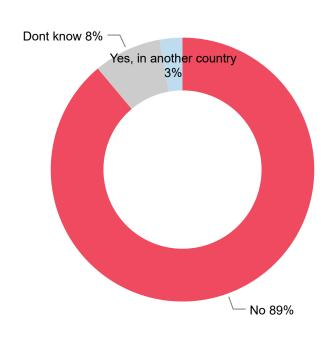


Country of monitoring

~



Intention to apply for asylum





Country of Monitoring



Country where incidents witnessed or experience by self or family member



39 Interviews

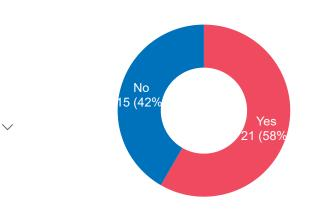
30 Incidents

Filter by where incident happened

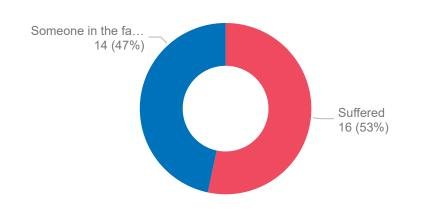
- Seleccionar todo
- ✓ Country of monitoring or transit
- ✓ Country of origin / habital residence

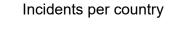
Filter by type of incident Seleccionar todo □ Arbitrary Arrest and/or Unla… Destruction of property Extortion Inhuman or degrading treat... ☐ Kidnapping or abduction Physical violence ■ Robbery and/or Theft Torture

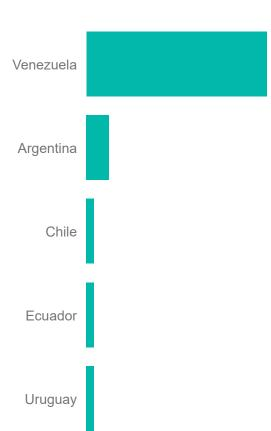
Families who suffered or witnessed any incident



Incidents witnessed or experienced by self or family member

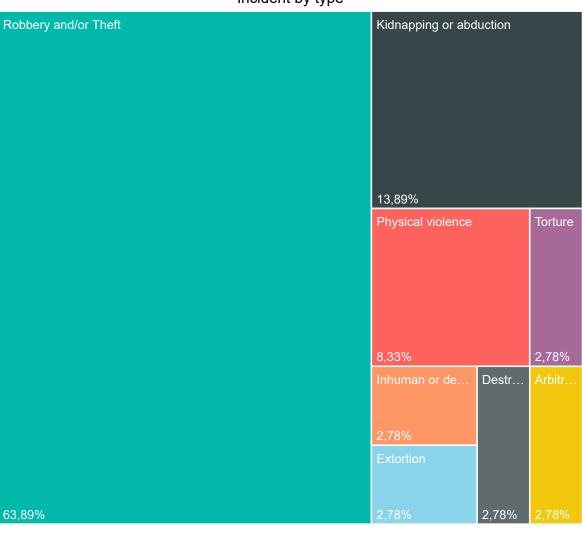






63,89%

Incident by type



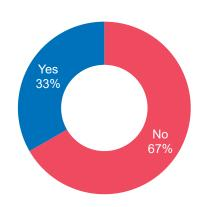
Country of Monitoring



6 Interviews

Average Months Living in this Place

362,70 Average Housing calculated in USD Obstacles finding a house

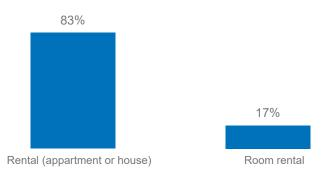


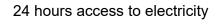
818,40 Average Expenditure Calculated in USD

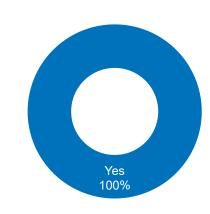
Obstacles finding a house



Housing Type



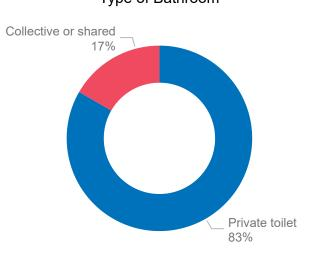




Access to water



Type of Bathroom




Houshold size VS Number rooms




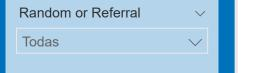


HEALTH

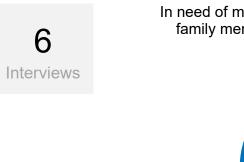


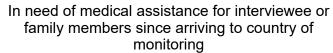


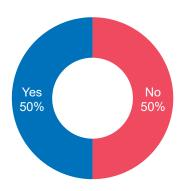




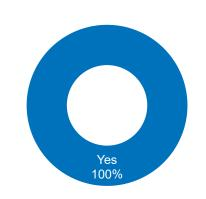




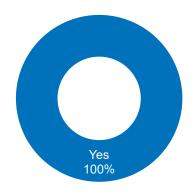




If medical assistance needed, did you go to a health facility?



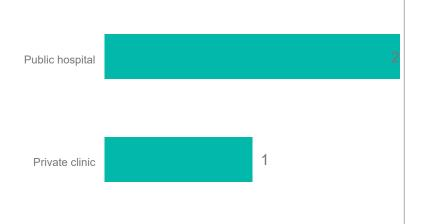
If you went to health facility, did you receive the required assistance?



Reasons for not accessing health facility

Not applicable






Obstacles accessing medical attention





EMPLOYMENT

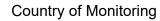
67%

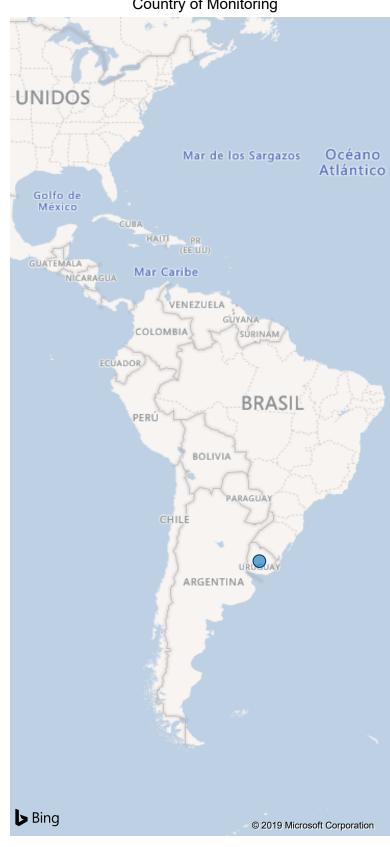


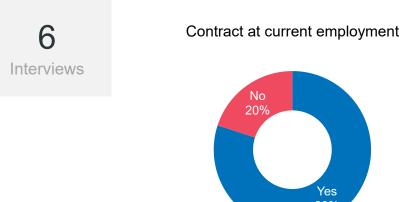










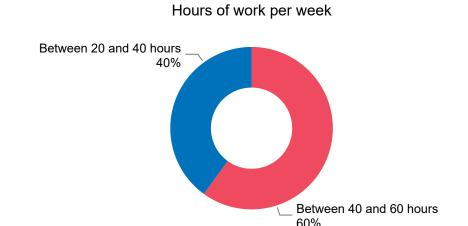


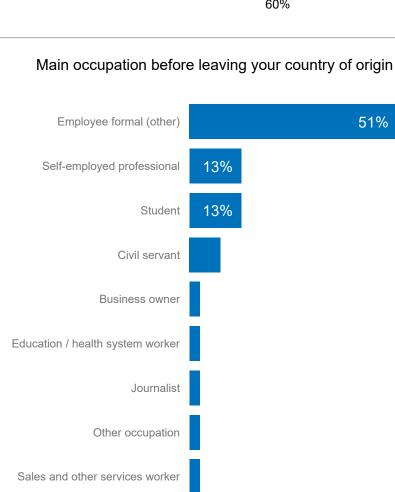
Employee formal (other)

Business owner

Employee informal (other)

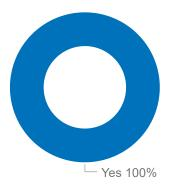
Main occupation past month





Unemployed

Feel respected at workplace



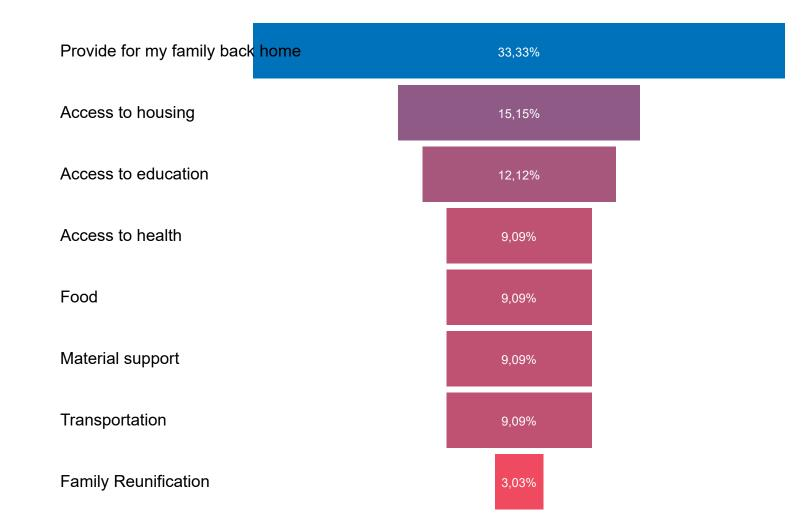
Type of discrimination at the workplace

Country of Monitoring

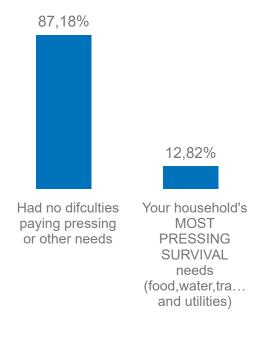


6 Interviews

Weighted average of three main priority needs



In the last month have you had any difficulties paying:




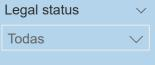


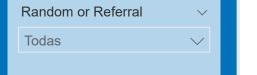


WELLBEING & COPING MECHANISMS









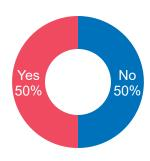
Country of Monitoring





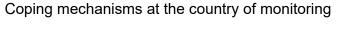


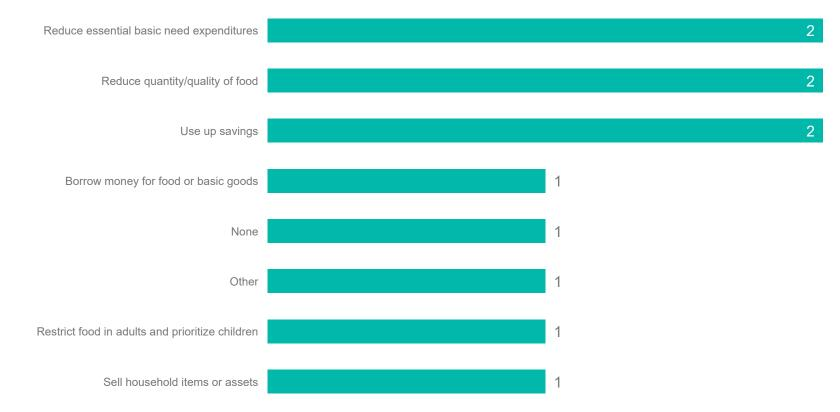


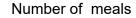


Feeling of safety



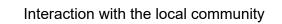






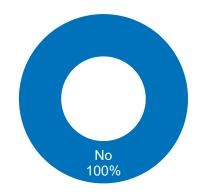









Serious negative coping mechanisms at the country of monitoring

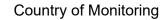


Type of serious negative coping mechanisms at the country of monitoring (breakdown)



PLAN TO SETTLE







BOLIVIA

ARGENTINA

PERÚ

Bing

BRASIL

© 2019 Microsoft Corporation

PARAGUAY





