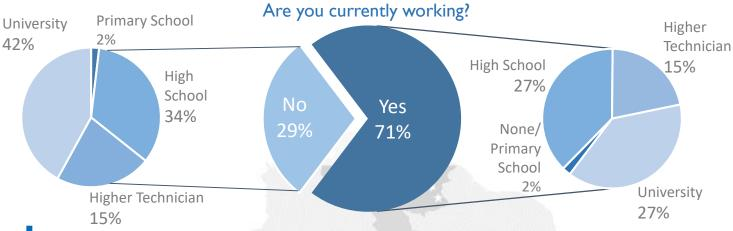




# **EMPLOYMENT SITUATION AND PUBLIC SERVICE**




# **EMPLOYMENT SITUATION AND STUDY LEVELS**

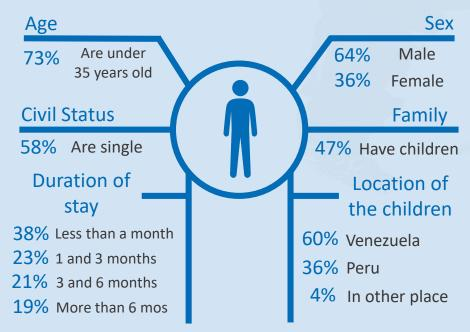


Only 9% of the surveyed and employed individuals have signed an employment contract or can provide a proof of employment/work

MAIN OCCUPATIONS AND LEVELS OF EDUCATION



#### **PROFILE OF THE SURVEYED**



### **DATA SHEET**

Surveyed: 919 Venezuelan migrants olden than 18 years. Place of the survey: Points of influx of Venezuelans in Lima.

- I. NGO Unión de venezolanos en el Perú
- National Superintendence of Migrations
- Commercial places(Emporio Gamarra, Mercado Central de Lima, Centro Comercial Plaza Norte y Mercado Fevacel).
- 4. Ministry of Foreign Affairs Special Commission for Refugees.



## **ATTENTION IN PUBLIC SERVICES**



HEALTH

14% of Venezuelan migrants have used a public health service

Trust level

High 47%

Low 16%



Only 6% have used a public education service

Trust level

High 62% Medium 29% Low 9%